

China Resources Enterprise, Limited Acquisition of a 39.25% Stake in Suguo

Beginning of a New Chapter in Retailing

September 26, 2002



<u>Agenda</u>

Highlights of the Acquisition	рр. З
Background of Suguo	pp. 4 - 10
Implications	рр. 11 - 15
 Disclaimer 	рр. 16



Highlights of the Acquisition

- Acquired from Jiangsu Supply & Marketing General Cooperative and its associates half of their 78.5% stake in Suguo Supermarket Co, Ltd (Suguo)
- Total cash consideration for the 39.25% stake is RMB232m which will be funded by internal resources
- This represents 11.7x FY2001 earnings and 4.4x Suguo's book NAV as at 30 June 2002



- Suguo was established in July 1996 by Jiangsu Supply & Marketing General Cooperative
- After establishing a successful supermarket chain in Nanjing, Suguo started franchising its business outside Nanjing in April 1998
- In September 2000, it opened its first hypermarket store in Nanjing
- In November 2000, Jiangsu Supply & Marketing General Cooperative disposed a minority stake of 21.5% in Suguo to two mainland enterprises to increase its capital base
- In January 2001, Suguo leased a logistic center from its majority shareholder to serve its extensive retail network
- At the end of June 2002, it operated 4 hypermarket stores, 88 supermarket stores and 126 convenience stores in Nanjing and was also the franchisor of 502 Suguo supermarkets and convenience stores in Jiangsu, Anhui, Shandong and Henan provinces







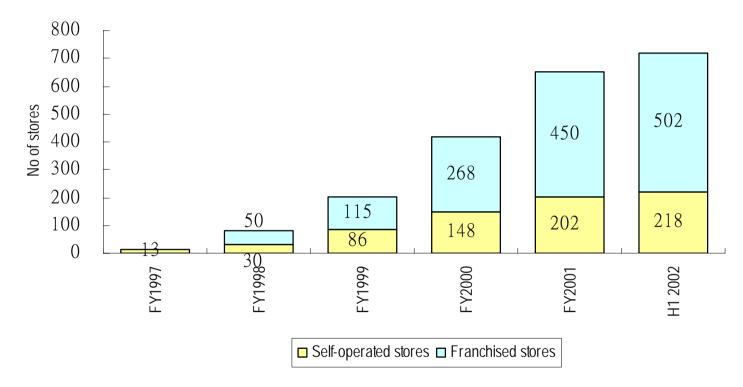


 Suguo is the largest supermarket chain operator in Jiangsu province with an estimated 50% market share in Nanjing city





Growth of the supermarket network

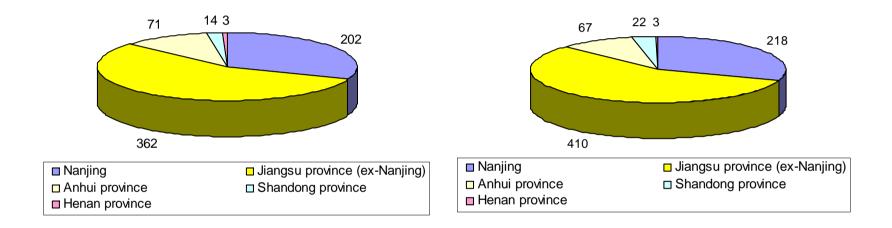


Source: Suguo marketing materials



Breakdown of number of stores as at FY2001 - by province

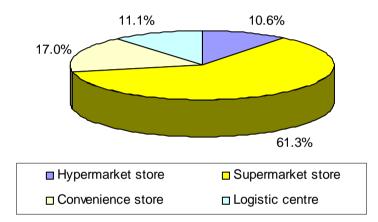
Breakdown of number of stores as at H1 2002 - by province



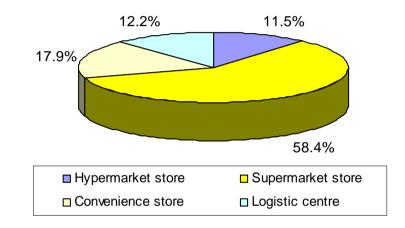
Source: Suguo management accounts



Breakdown of FY2001 turnover by format



Breakdown of H1 2002 turnover by format



Source: Suguo management accounts



Key financial data

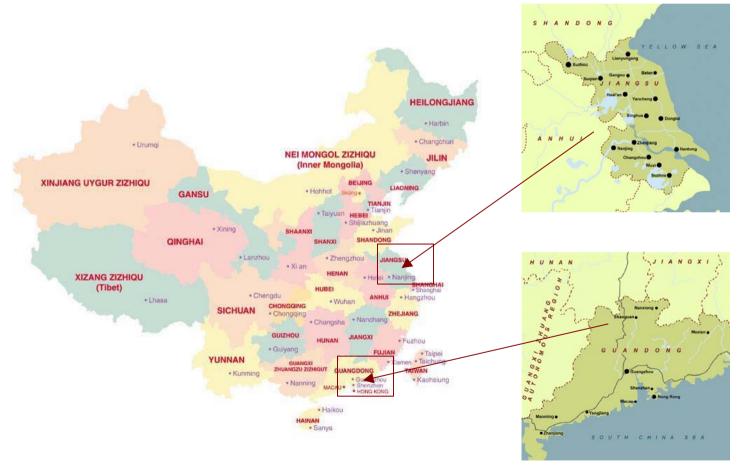
Year end 31 Dec	H1 2002 RMBm	FY2001 RMBm
P&L:		
Turnover *	1,269.6	2,199.4
EBITDA	64.5	98.4
Depreciation and amortisation	25.8	34.9
ЕВІТ	38.7	63.5
Net finance expenses	0.6	2.8
Pre-tax profit	38.1	60.7
Тах	12.5	10.1
Earnings	25.5	50.6
Balance Sheet:		
Net assets	135.2	109.7
Capital employed	135.2	109.7
Net cash/(debt)	67.3	(15.6)
Profitability Ratio:		
EBITDA margin (%)	5.08	4.47
EBIT margin (%)	3.04	2.89
Net margin (%)	2.01	2.30
ROE (%)	na	46.1
ROCE (%)	na	57.9

* After VAT and sales discount

Source: Suguo FY2001 audited accounts (PRC accounting standards) and H1 2002 management accounts



• This marks the beginning of a new chapter for our retailing business





Economic statistics of the two provinces

	Jiangsu	G		
	Province	Nanjing	Province	Shenzhen
Population - 2000 (m)	74	5	86	4
GDP - 2001 (RMB bn)	951	115	1,056	191
GDP growth - 2001 (%)	+10.2	+11.2	+9.5	+13.2
GDP per capita 2001 (RMB)	12,925	20,671	13,612	42,323
Retail sales - 2001 (RMB bn)	287	47	452	61
Retail sales growth - 2001 (%)	+10.2	+11.0	+10.9	+13.2

Source: Statistical bureaux of respective governments



- The acquisition will add to our extensive supermarket network throughout Southern and Eastern China, the two core expansion regions in our retailing plan
- We now have dominant market position in Guangdong and Jiangsu, the two most affluent provinces in the country
- Suguo's leading market share in northern Jiangsu will complement our existing supermarket network in southern Jiangsu, creating an integrated supply chain for the province
- It demonstrates our ability to accomplish our projections in the retailing plan
- There will be a major leap in our national ranking among the chain stores
- This is not a notifiable transaction and our disclosure is voluntary



Profile of leading chain stores in China

Ranking FY2001	Retailer	FY2001 Turnover RMBm	Yoy % change	Ranking H1 2002	H1 2002 Turnover RMBm	Yoy % change
1	Shanghai Lianhua	14,063	+26	1	8,121	+7
2	Shanghai Hualian	8,504	+52	2	5,603	+55
3	Beijing Hualian	8,000	+60	6	4,084	+32
4	Shanghai Nong Gong Sang	7,475	+38	7	3,991	+5
5	San Lian (electrical goods)	7,026	+32	5	4,288	+19
6	Beijing Guo Mei (electrical goods)	6,150	+120	3	4,700	+80
7	Suguo Supermarket	5,282	+31	8	3,280	+27
8	Bai Sen (fast food)	5,205	+24	10	2,818	+38
9	Shanghai Jinjiang Metro	4,949	+32	9	2,890	+20
10	China Resources Vanguard	4,648	+35	12	2,710	na

Source: State Economic and Trade Commission



- In terms of financial impact, the stake will be equity accounted
- The acquisition will be earnings and EPS enhancing on a proforma basis
- Potential savings via an expanded supply chain and more effective logistic management
- Little impact on our balance sheet strength



Disclaimer

Data and information contained in this presentation is provided for informational purposes only and have not been independently verified for the purposes of this presentation. Neither China Resources Enterprise, Limited nor any of its associates shall be liable for any errors or delays in the content, or for any actions taken in reliance thereon.

This presentation also contains forward-looking statements that are based on the current beliefs, assumptions, expectations, estimates, and projections of the management of China Resources Enterprise, Limited about its business and the industry and markets in which it operates. These forward-looking statements include, without limitation, statements relating to revenues, earnings and stock performance. The words "believe", "intend", "expect", "anticipate", "project", "estimate", "predict" and similar expressions are also intended to identify forward-looking statements. These statements are not guarantees of future performance and are subject to risks, uncertainties and other factors, including but not limited to price fluctuations, actual demand, exchange rate fluctuations, exploration and development outcomes, estimates of proved reserves, market shares, competition, environmental risks, changes in legal, financial and regulatory frameworks, international economic and financial market conditions, political risks, project delay, project approval, cost estimates and other risks, which are beyond the control of China Resources Enterprise, Limited and are difficult to predict. Consequently, actual results could differ materially from those expressed or forecasted in the forward-looking statements.